




USER TUTORIAL START ON VETTUBE







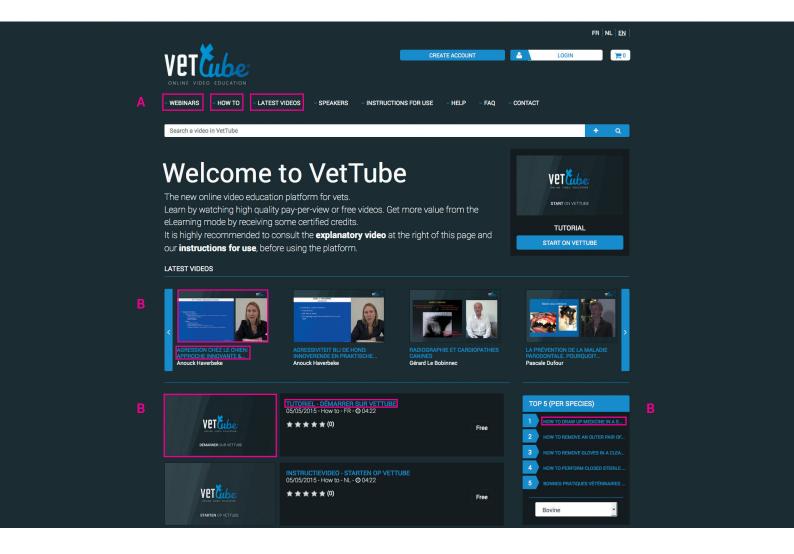
USER TUTORIAL START ON VETTUBE

1 Also available in video tutorial on www.vettube.eu



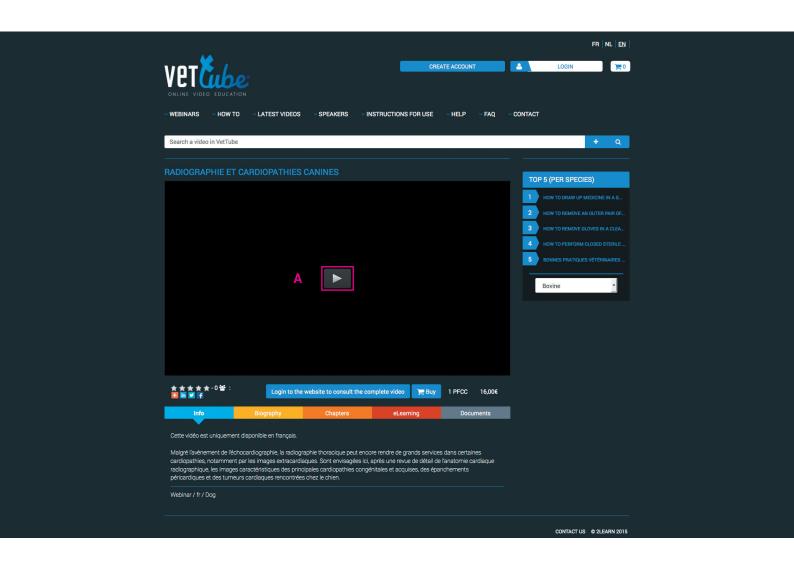


- A. Access the list of videos on the homepage or via the quick filters (WEBNARS, HOW TO & LATEST VIDEOS)
- B. Select the video you want to watch by clicking on its miniature or title.



WATCH THE TRAILER

A. Click on the play button to launch the trailer. To watch the complete video, please create a free account.






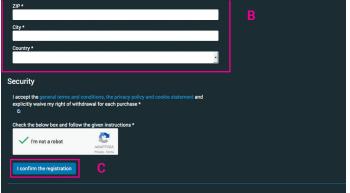
CREATE A FREE ACCOUNT

- A. Click on the button «Create account».
- **B.** Fill out the form by following the instructions.
- C. Confirm your registration by clicking on the button below.

You will receive a confirmation email.

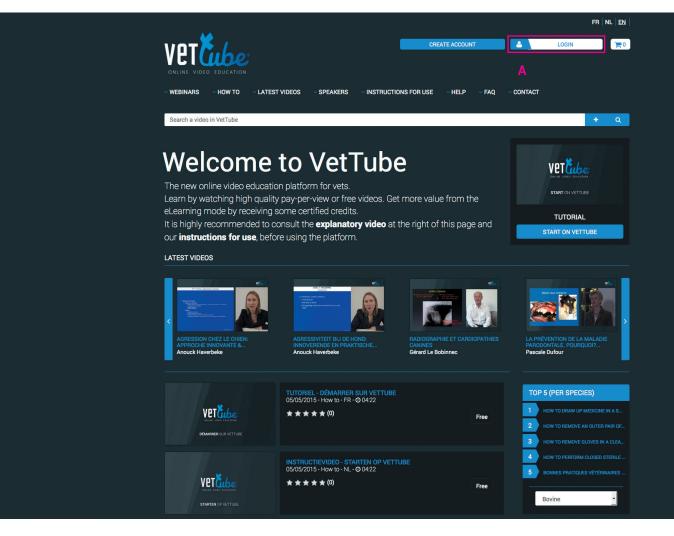






WATCH A FREE VIDEO

- A. Log in to your account (login and password).
- **B.** Select the free video.
- C. Click on the launch button for the selected video.



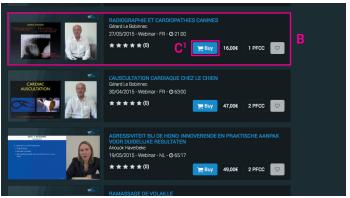




WATCH A PAY-PER-VIEW VIDEO

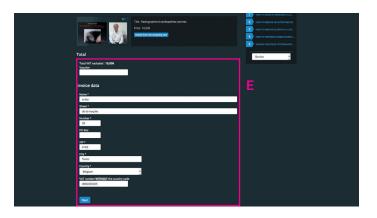
- A. Log in to your account.
- B. Select the video.
- C. Click on the « buy » button.
- D. Go to the shopping cart.
- **E.** Follow the payment procedure.
- F. After confirmation of your payment, the video is available in your personal space (tab "My videos" in your account).















If you encounter problems using the website or if you need help, we would like to ask you first to consult **THE INSTRUCTIONS FOR USE**, the **HELP** and **FAQ**-parts on our website, where you can probably already find a great deal of answers to your questions.

If after checking these parts you still need help or have questions, you can contact us by e-mail on the following address: **vettube@2learn.pro**

We remain at your disposal and strive to answer you as soon as possible to your questions.



www.**vetTube**.eu